





SIGN **GRAPHICS**



Print 'n' cut

The "Print and Cut" function immediately turns an idea into a real product

The multiple functions of the CJV300 models enable high-quality printing and high-accuracy cutting. The CJV300 alone completes the production of labels, stickers, and vehicle wrapping films.

The continuous-register mark-detection function enables continuous media cutting.

The CJV300 automatically detects all register marks set by the RasterLink6 on the media, and cuts contour lines precisely by utilizing simultaneous automatic calibration.



Print and cut on no-register mark media / Cut and print function

Media up to 1m in length do not require register marks. This function reduces the

The over-cut and corner-cut functions ensure clearly cut edges with no residues.

The over-cut function ensures sharply cut edges with no residues by making a cross cut at the start and end positions of the contour cutting. The corner-cut function ensures sharply cut edges by making cross cuts at each corner.



The segment correction function facilitates precision cutting over longer-length prints.

This function detects intermediate register marks and enables four-point corrections for each segment to ensure accurate contour cutting over longer-length prints, even if the image is distorted.

The clamp-pressure automatic-switching function enables continuous operation.

The pressure of the media clamps is automatically switched to a set value for printing and cutting. No pressure adjustment by the operator is required during continuous operation.

The "Cut and Print" function improves the workability of thin materials.

This function prevents common problems, such as film separation and faulty cut results, by cutting the media before printing.

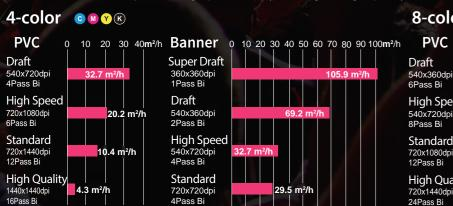
Versatile cutting methods satisfy a range of market demands.

"Half-cut" cuts the contour of printed image and holds the cut image on media. "Die cut" completely cuts the printed image from media. "Perforation cut" produces a series of half and die cuts, leaving a few connection points that retain the printed image on media. This function is useful for clipping images from media, and also used as crease

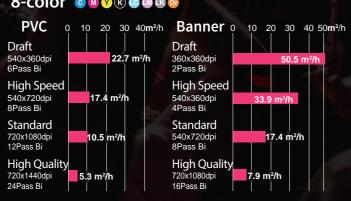
Outstanding speed

Maximum printing speed: 105.9m²/h

The CJV300 models provide high productivity and high image quality.







* Printing speeds were measured on a CJV300-160.

The newly developed software RIP with user-friendly operation and high functionality

It would mean nothing to provide high-performance software with a variety of useful functions if the software itself is too difficult and complicated to use... The newly developed RasterLink software was designed to be extremely user-friendly with this idea in mind. With a wide variety of newly added features, RIP software, software for people of all ages and backgrounds, now encompasses a perfect package with all of the features needed to reproduce beautiful full-color finishes in high definition with the easiest set of controls to use to navigate with!!

■ Specifications

	Item	CJV300-130	CJV300-160	
Printhead		On-demand piezo head (2 staggered printheads)		
Print resolution		360 dpi, 540 dpi, 720 dpi, 1440 dpi		
Maximum print width		1,361 mm (53.5 in)	1,610 mm (63.3 in)	
Maximum media width		1,371 mm (53.9 in)	1,620 mm (63.7 in)	
Ink	Type/Color	Eco-solvent ink SS21 (C, M, Y, K, Lc, Lm, Lk, Or, W, Si) BS3 (C, M, Y, K) only available in emerging countries Water-based sublimation ink Sb53 (Bl, M, Y, K, DK, Lb, Lm)		
	Package size	SS21: 440 ml Ink cartridge/2 L Ink pact (White and silver are provided in BS3: 600 ml Ink pack/2 L Ink pack Sb53: 440 ml Ink cartridge/2 L Ink pact * Optional MBIS3 (Mimaki Bulk Ink Syst	n 220 ml Ink cartridge only.) k	
	Circulation system	MCT (Mimaki Circulation Technology) (Only applies to white and silver inks)		
Media thickness		1.0 mm or less		
Rolled media weight		40 kg (88lb) or less		
Certific	ations	VCCI class A / FCC class A / ETL (UL 60950-1)		
		• • • • • • • • • • • • • • • • • • • •	e, and Machinery directive) / CB I Energy Star / RCM	
Interface		USB 2.0, LAN for E-mail notification function		
Power supply		Single-phase (AC100–120V / AC200–240V) x 2		
Power consumption		100V: 2.88kW (1.44kW × 2), 200V: 3.84kW (1.92kW × 2)		
Operational environment		Temperature: 20–30°C (68–86°F), Humidity: 35–65% Rh (Non condensing)		
Dimensions (W x D x H)		2,525 mm × 700 mm × 1,392 mm (99 in × 28 in × 55 in)	2,775 mm × 700 mm × 1,392 mm (109 in × 28 in × 55 in)	
Weight		167 kg	178 kg	
		·		

Raster Link

Supplies

Item	Color	Item No.	Remarks
SS21	Cyan	SPC-0501C	
	Magenta	SPC-0501M	
	Yellow	SPC-0501Y	
	Black	SPC-0501K	440 ml lok contridac
	Light Cyan	SPC-0501LC	440 ml Ink cartridge
	Light Magenta	SPC-0501LM	
	Orange	SPC-0501Or	
	Light Black	SPC-0501Lk	
	White	SPC-0504W-2	220 ml Ink cartridge
	Silver	SPC-0504Si	220 ml Ink cartridge
	Cyan	SPC-0588C	
	Magenta	SPC-0588M	
	Yellow	SPC-0588Y	
	Black	SPC-0588K	2,000 ml lnk pack
	Light Cyan	SPC-0588LC	
	Light Magenta	SPC-0588LM	
	Orange	SPC-0588Or	
	Light Black	SPC-0588Lk	
BS3	Cyan	SPC-0667C	600 ml lnk pack
	Magenta	SPC-0667M	
	Yellow	SPC-0667Y	
	Black	SPC-0667K	
	Cyan	SPC-0693C	
	Magenta	SPC-0693M	0.000! !-!!
	Yellow	SPC-0693Y	2,000 ml lnk pack
	Black	SPC-0693K	
Sb53	Blue	SB53-BL-44	
	Magenta	SB53-M-44	
	Yellow	SB53-Y-44	
	Black	SB53-K-44	440 ml Ink cartridge
	Deep Black	SB53-DK-44	
	Light Blue	SB53-LBL-44	
	Light Magenta	SB53-LM-44	
	Blue	SB53-BL-2L	
	Magenta	SB53-M-2L	
	Yellow	SB53-Y-2L	
	Black	SB53-K-2L	2,000 ml lnk pack
	Deep Black	SB53-DK-2L	
	Light Blue	SB53-LBL-2L	
	Light Maganta	CDES I M SI	I

Some of the samples in this catalogue are artificial renderings. Specifications, design and dimensions stated in this catalogue may be subject to change without notice (for technical improvement etc). The corporate names and merchandise names written on this catalogue are the trademark or registered trademark of the respective corporations. Inkiet printers print using extremely fine dots, so colors may very slightly vary after replacement of the printing heads. Also note that if using multiple printer units colors could vary slightly from one unit to other unit due to slight individual differences



MIMAKI ENGINEERING CO., LTD. Tel: +81-268-78-2288

trading@mimaki.ip www.mimaki.co.ir

MIMAKI USA, INC.

150 Satellite Boulevard, suite A, Suwanee, Georgia 30024, U.S.A Atlanta +1-888-530-3988 Boston +1-888-530-3986 Los Angeles +1-888-530-3987 Chicago +1-888-530-3985 www.mimakiusa.com

Stammerdiik 7E.1112 AA Diemen. The Netherland Tel: +31-20-4627-640 www.mimakieurope.com @MimakiEurope



IMAGINATION TO CREATION

MIMAKI EUROPE B.V.

Print 'n' cut

IMAGINATION TO CREATION



Silver ink inspires imagination

Newly developed SS21 silver ink is available. Being 1.67* times brighter than conventional silver inks, SS21 ink adds brilliant and beautiful mirror effects to print results.

* Obtained from comparison measurements of SS21 and ES3 silver inks conducted at the Mimaki HQ.



Silver color added to catch copies and logos strikes a profound impression on the viewers, which makes silver printing very appealing.



The intensity of brightness in the silver ink varies as per the viewing angle. Such a high level of brightness attracts the viewer.

Diverse print expressions stimulate your creativity

Achieves a higher level of expression by using orange ink

By using the orange ink as a process color, 94.8% of the PANTONE color chart is covered with approximate colors. Thanks to a wider gamut with the orange ink, food freshness can be simulated, and corporate colors can be faithfully represented.



Conventional ink-set



Ink-set including the orange ink

Accurate expression with light black ink

The light black ink improves the printed grayscale gradation. It also faithfully represents monochrome data without introducing unexpected color shifts. Light black ink ensures a more accurate color representation.



Conventional ink-set



Ink-set including the light black ink

Alluring print quality that invigorates your creative abilities

Banding reduction

The reputable anti-banding function MAPS2 has been improved to MAPS3*. Advanced MAPS3 scatters ink droplets and overlaps prints on areas of frequent banding.

* MAPS3: Mimaki Advanced Pass System 3





Advanced ink jet technology ensures high-quality printing at all times

Mimaki's unique advanced ink jet technology allows the print head to jet each ink droplet at the appropriate jetting angle while retaining excellent ink droplet circularity. This advanced technology ensures that texts, lines, and edges are clearly printed.









Printing with optimized waveform

3-Way intelligent heater

A 3-way intelligent heater fixes droplets placed on media. By using Mimaki's original technology in heating the media at a controlled temperature, ink can be fixed while maintaining high color development and high image quality. Thus the CJV300 provides both steady color development and easy handling after printing.

Printing without waveform management

- Pre-heater: Heats media to the optimum temperature before printing.
- Print heater: Dries ink after it lands on media before it bleeds, improving color development.
- Post-heater: Enhances ink drying and achieves stable take-up.
- Top blower: Air blower supports drying of ink.

Printhead Post-heater Media feeding direction 3-way Intelligent Heater patent No.

3-way Intelligent Heater patent No. Japan: 4889059 USA: 8.444.262 China: ZL 200910222559.8

Smooth gradation printing

By ejecting 3 different dot sizes (Large/Medium/Small), images are expressed smoothly without graininess, even in large-format printing. Furthermore, the Large dot size is 35pl and by using this size effectively, light and shade can be expressed firmly while using higher printing speed settings.

Simple and practical for everyday use

Continuous operation support pack to minimize downtime

The CJV300 is prepared with the following continuous operation support pack to minimize downtime in case of emergency such as machine failure.

Productivity maintenance - NRS*1

The NRS substitutes defective nozzles with non-defective nozzles until the technician arrives. This feature enables uninterrupted print operations and continuous productivity.

- *1 NRS: Nozzle Recovery System
- *2 10 nozzles per nozzle row can be registered.



Prevention of print quality problems - NCU*

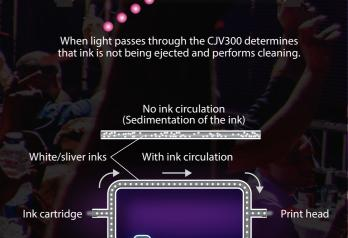
The CJV300 is equipped with Mimaki's original automatic NCU. Clogged nozzles are automatically detected and cleaned by the NCU. If the clogging is not resolved by cleaning, the CJV300 automatically sets the nozzle recovery function NRS and resumes printing. These functions significantly reduce the waste printing caused by clogged nozzles during a continuous printing run.

* NCU: Nozzle Check Unit

Stable printing using the ink circulation system - MCT*

MCT is a standard feature included to effectively avoid the settling of white and silver pigments in the ink lines by regularly circulating the ink. It prevents print troubles and enables stable output from the start of operation. In addition, MCT contributes to reduction of ink waste, thereby supporting environmentally and economically friendly applications.

* MCT is only available for white and silver inks. (MCT = Mimaki Circulation Technology)



Reliable ink supply system

UISS* The CJV300 is equipped with a 2-ink cartridge per color. Even if one cartridge becomes empty, ink

supply continues from the other cartridge, preventing print suspension from ink end.

Light-emitting

Non-stop ink replacement Cartridges that are out of ink can be replaced while printing. This prevents print suspension from

ink end

MBIS III (Option) Optional MBIS III with its large 2L ink pack enables continuous printing at a reduced operational

cost.

* UISS is compatible only with the CMYK ink set.